

### RONDA-O-B

~50° + 30° oval beam with holder B compatible with 3rd party connectors from BJB, IDEAL and Stucchi.

### **SPECIFICATION:**

Dimensions	Ø 69.9 mm
Height	14.5 mm
Fastening	socket
ROHS compliant	yes 🛈



### **MATERIALS:**

Component	Type	Material	Colour	Finish	Length
F15990_RONDA-O	Single lens	PMMA	clear		49.9
F15586_RONDA-HLD-B	Holder	PC	white		69.9

### **ORDERING INFORMATION:**

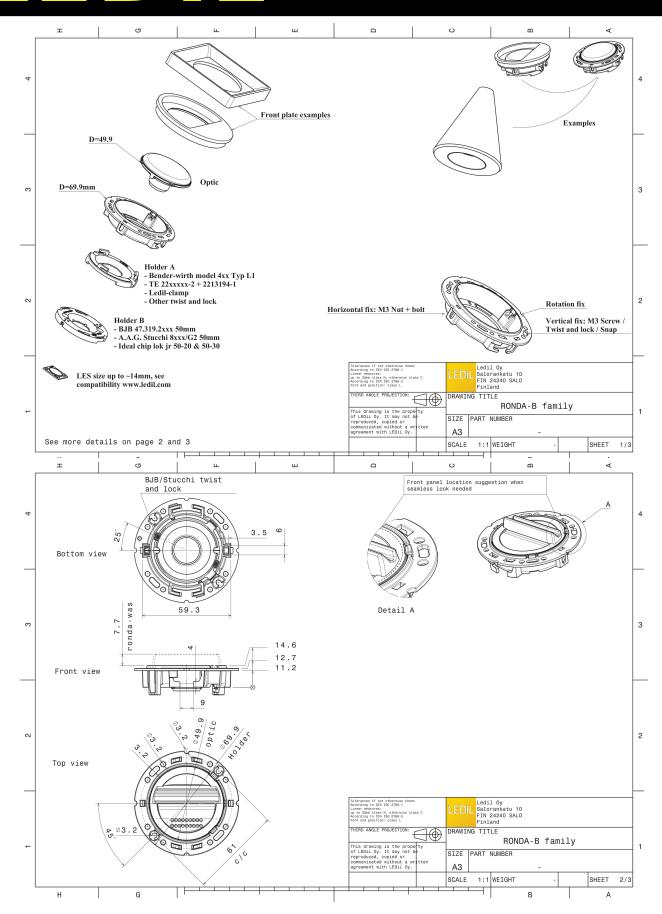
### **Quantities for one set:**

Single lens 1 Holder 1



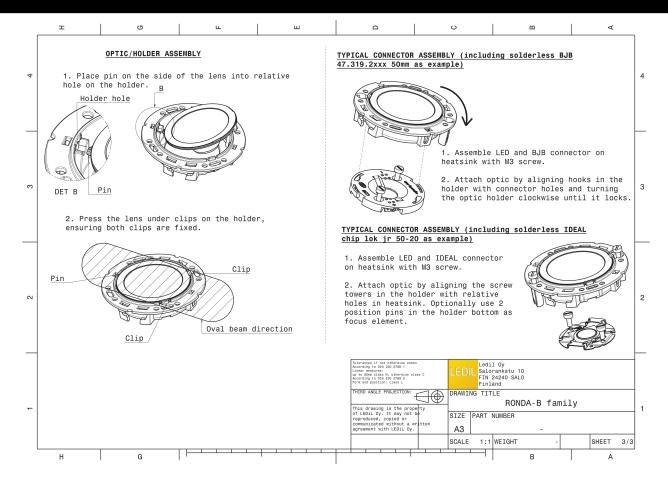
Component		Qty in box	MOQ	MPQ	Box weight (kg)
F15990_RONDA-O » Box size: 480 x 280 x 300 mm	Single lens	420	120	30	6.5
F15586_RONDA-HLD-B  » Box size: 480 x 280 x 300 mm	Holder	420	120	30	4.4

# PRODUCT DATASHEET RONDA-O-B





## PRODUCT DATASHEET RONDA-O-B



See also our general installation guide: <a href="www.ledil.com/installation\_guide">www.ledil.com/installation\_guide</a>

4/7

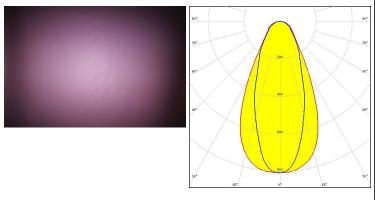


### **OPTICAL RESULTS (MEASURED):**

### **PHILIPS**

Fortimo SLM L19 + SLM holder  $\mathsf{FWHM}\,/\,\mathsf{FWTM}$ 55.0 + 40.0° / 109.0 + 104.0°

Efficiency 81 % Peak intensity 0.8 cd/lm LEDs/each optic Light colour/type White Required components:



Light distribution files



### **OPTICAL RESULTS (SIMULATED):**

CREE -

LED CXA/B 15xx
FWHM / FWTM Asymmetric
Efficiency 0 %
LEDs/each optic 1

White

Required components:

Light colour/type



## PRODUCT DATASHEET RONDA-O-B

#### **GENERAL INFORMATION:**

NOTE: The typical beam angle will be changed by different color, chip size and chip position tolerance. The typical total beam angle is the full angle measured where the luminous intensity is half of the peak value.

Due to use of high power COB's with this product, special attention to proper thermal design is highly recommended. LEDiL has no liability for direct, indirect or consecutive damages arising from the LEDiL products being used outside of the recommended temperature range.

### **MATERIALS:**

As part of our continuous research and improvement processes, and to ensure the best possible quality and availability of our products, LEDiL reserves the right to change material grades without notice.

### PRODUCT DATA USER AGREEMENT AND DISCLAIMER:

The measured data in the provided downloadable LEDiL Product Datasheets and Mechanical 2D-Drawings is rounded and provided as reference for planning. LEDiL Oy's optical specifications have been verified by conducting performance testing of the products in accordance with the company's quality system. The reported data are averaged results of multiple measurements with typical variation. LEDiL Oy reserves the right to without prior notification make changes and improvements to its products.

LEDiL Oy assumes neither warranty, nor guarantee nor any other liability of any kind for the contents and correctness of the provided data. The provided data has been generated with highest diligence but the provided data may in reality not represent the complete possible variation range of all intrinsic parameters. Therefore, in certain cases a deviation from the provided data could occur.

LEDiL Oy reserves the right to undertake technical changes of its products without further notification which could lead to changes in the provided data. LEDiL Oy assumes no liability of any kind for the possible deviation from any provided data or any other damage resulting from the usage of the provided data.

The user agrees to this disclaimer and user agreement with the download or usage of the provided files.

### **LEDIL Oy**

Joensuunkatu 13 FI-24240 SALO Finland

#### LEDiL Inc.

228 West Page Street Suite D Sycamore IL 60178 USA

# Ledil Optics Technology (Shenzhen) Co., Ltd.

# 405 , Block B Casic Motor Building Shenzhen 518057 P.R.CHINA

# Local sales and technical support

www.ledil.com/ where\_to\_buy

### **Shipping locations**

Poznan, Poland Hong Kong, China

#### **Distribution Partners**

www.ledil.com/ where\_to\_buy