Protection Relays & Controls EL731 SERIES

Earth-Leakage Protection-Grounded AC or DC Systems • AC/DC Sensitive Earth-Leakage Relay





Description

The EL731 is a microprocessor-based AC/DC Sensitive Earth-Leakage Relay that offers complete coverage for all frequencies from 0 to 6,000 Hz. Two CTs are required for the entire frequency range, or one CT can be used for only low- or high-frequency detection. An RTD/PTC sensor input allows over-temperature and under-temperature protection for a motor or drive. The EL731 offers metering, password-protected alarm and trip settings and optional network communications. It is primarily used to add low-level ground-fault protection to variable-speed drives, and to dc circuits.

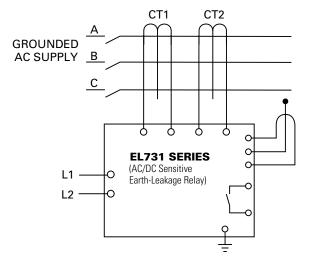
Features & Benefits

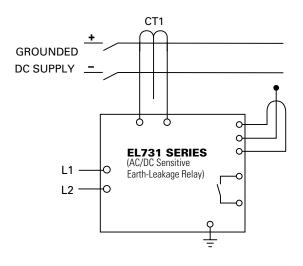
FEATURES	BENEFITS
Adjustable pickup (30-5,000 mA)	Adjustable trip setting provides a wide range of low-level protection and system coordination
Frequency range (0-90 Hz, 20-6,000 Hz)	Operate in either AC or DC mode or both. Use single or combined ranges. Separate metering
32-char OLED display	Earth-leakage metering, setup and programming
Local LED indication	Visual Trip, Alarm, CT connection indication
CT-Loop monitoring	Proactively monitors for open- or short-circuit CT wiring
Analog output (4-20 mA)	Connect to DCS. Allows connection to an optional meter (PGA-0520) or control system
Adjustable time delay	Adjustable trip delay for quick protection and system coordination
Alarm and trip settings	Detect a deteriorating condition before damage occurs
Temperature-sensor input	Monitor motor or drive temperature and respond to high- or low-temperature conditions
Output contacts	Three programmable outputs for tripping or alarming on leakage current, high, or low temperature
Network communication	Optional connection to plant network
Harmonic filtering	Eliminates nuisance tripping due to harmonic noise
Panel, Surface, and DIN-rail mounting	Compact enclosure and flexible mounting options allow for many installation options even in panels with limited space
Universal power supply	Provides flexibility for numerous applications

Protection Relays & Controls EL731 SERIES

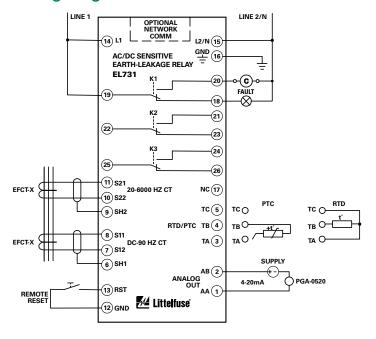
Earth-Leakage Protection-Grounded AC or DC Systems • AC/DC Sensitive Earth-Leakage Relay

Simplified Circuit Diagram





Wiring Diagram



Specifications

Supply Voltage

IEEE Device Numbers AC ground fault (50G/N, 51G/N),

DC ground fault (79G), PTC overtemperature (49), RTD temperature (38, 49) 120/240 Vac/Vdc, 24 Vdc,

48 Vdc/24 Vac

Trip Level Settings 30-5,000 mA AC and DC **Alarm Level Settings** 30-5,000 mA AC and DC Trip Delay 0.05-2 s

Output Contacts 3 Form C (programmable) Contact Operating Mode Fail-safe & non-fail-safe Front panel and remote

0-90 Hz

Freq. Response, CT1 Freq. Response, CT2 20-6.000, 190-6.000, 20-90,

20-3,000 Hz; selectable

Current Transformer EFCT-x series

CT Detection Open & short detection **Terminals** Plug-in, wire clamping, 24 to 12 AWG (0.2-2.5 mm²)

EtherNet/IP™, DeviceNet™, **Communications** Profibus®, Modbus® TCP (optional) **Analog Output** 4-20 mA (selectable 0-5 A or

0-100% trip-level setting) **Conformal Coating** Standard feature **Dimensions**

H 48 mm (1.9"); W 96 mm (3.8"); **D** 129 mm (5.0")

Approvals UL Listed (E340889), CSA, RCM (Australia), CE

Warranty 5 years

Mounting Panel; Surface and DIN (with optional

AC700-SMK)

2 of 3

Protection Relays & Controls EL731 SERIES

Earth-Leakage Protection-Grounded AC or DC Systems • AC/DC Sensitive Earth-Leakage Relay

Accessories



EFCT Series Earth-Fault Current Transformer

Required zero-sequence current transformer specifically designed for low level detection.



AC700-CUA Series Communication Adapter

Optional network-interface and firmware-upgrade communications adapters field-install in EL731.



AC700-SMK DIN-rail & Surface-mount Adapter EL731 plugs into adapter for back-plane mounting.

ACCESSORIES	REQUIREMENT
EFCT Series CT	One Required
AC700-CUA Series Com. Unit	Optional
AC700-SMK Surface-Mount Kit	Optional
AC700-CVR-00 Watertight Cover (IP66) for Panel-Mount Applications	Optional
PGA-0520 Analog Meter	Optional

Ordering Information

ORDERING NUMBER	CONTROL POWER	COMMUNICATIONS	
EL731-00-X0	120/240 Vac/Vdc	None	
EL731-01-X0	120/240 Vac/Vdc	DeviceNet™	
EL731-02-X0	120/240 Vac/Vdc	Profibus®	
EL731-03-X0	120/240 Vac/Vdc	EtherNet/IP™	
EL731-04-X0	120/240 Vac/Vdc	Modbus® TCP	
EL731-10-X0	48 Vdc & 24 Vac	None	
EL731-11-X0	48 Vdc & 24 Vac	DeviceNet™	
EL731-12-X0	48 Vdc & 24 Vac	Profibus [®]	
EL731-13-X0	48 Vdc & 24 Vac	EtherNet/IP™	
EL731-14-X0	48 Vdc & 24 Vac	Modbus® TCP	
EL731-20-X0	24 Vdc	None	
EL731-21-X0	24 Vdc	DeviceNet [™]	
EL731-22-X0	24 Vdc	Profibus®	
EL731-23-X0	24 Vdc	EtherNet/IP™	
EL731-24-X0	24 Vdc	Modbus® TCP	

Note: When building a part number, replace the "X" with "1" for AS/NZS 2081:2011 Compliant product, "0" otherwise.

Disclaimer Notice - Information furnished is believed to be accurate and reliable. However, users should independently evaluate the suitability of and test each product selected for their own applications. Littelfuse products are not designed for, and may not be used in, all applications. Read complete Disclaimer Notice at www.littelfuse.com/product-disclaimer.

