


Dual High-Voltage Trench MOS Barrier Schottky Rectifier

Ultra Low $V_F = 0.40 \text{ V}$ at $I_F = 5 \text{ A}$



PRIMARY CHARACTERISTICS					
I _{F(AV)}	2 x 10 A				
V_{RRM}	60 V				
I _{FSM}	150 A				
V _F at I _F = 10 A	0.52 V				
T _J max.	150 °C				
Package	TO-220AB, TO-262AA				
Diode variation	Common cathode				

FEATURES

- Trench MOS Schottky technology
- · Low forward voltage drop, low power losses
- High efficiency operation

 Solder bath temperature 275 °C max. 10 s, per JFSD 22-B106

 per JESD 22-B106
Material categorization: for definitions of compliance please see www.vishav.com/doc?99912

ROHS COMPLIANT HALOGEN FREE

TYPICAL APPLICATIONS

For use in high frequency DC/DC converters, switching power supplies, freewheeling diodes, OR-ing diode, and reverse battery protection.

MECHANICAL DATA

Case: TO-220AB and TO-262AA

Molding compound meets UL 94 V-0 flammability rating Base P/N-M3 - halogen-free, RoHS-compliant, and commercial grade

- -

Terminals: matte tin plated leads, solderable per

J-STD-002 and JESD 22-B102

M3 suffix meets JESD 201 class 1A whisker test

Polarity: as marked

Mounting Torque: 10 in-lbs maximum

MAXIMUM RATINGS (T _A = 25 °C unless otherwise noted)						
PARAMETER		SYMBOL	VT2060C VIT2060C		UNIT	
Maximum repetitive peak reverse voltage		V_{RRM}	60		V	
Maximum average forward rectified current (fig. 1)	per device	_	20		- А	
	per diode	I _{F(AV)}	10			
Peak forward surge current 8.3 ms single half sine-wave superimposed on rated load		I _{FSM}	150		А	
Voltage rate of change (rated V _R)		dV/dt	10 000		V/µs	
Operating junction and storage temperature ra	nge	T _J , T _{STG}	-55 to	+150	°C	



ELECTRICAL CHARACTERISTICS (T _A = 25 °C unless otherwise noted)							
PARAMETER	TEST CONDITIONS		SYMBOL	TYP.	MAX.	UNIT	
Instantaneous forward voltage per diode	I _F = 5 A	T _A = 25 °C	V _F ⁽¹⁾	0.49	-	V	
	I _F = 10 A			0.57	0.65		
	I _F = 5 A	T _A = 125 °C		0.40	=		
	I _F = 10 A			0.52	0.59		
Reverse current per diode	V _R = 60 V	T _A = 25 °C	I _R ⁽²⁾	=	850	μΑ	
		T _A = 125 °C		14	40	mA	

Notes

 $^{(1)}\,$ Pulse test: 300 μs pulse width, 1 % duty cycle

(2) Pulse test: Pulse width ≤ 40 ms

THERMAL CHARACTERISTICS (T _A = 25 °C unless otherwise noted)					
PARAMETER		SYMBOL	VT2060C	VIT2060C	UNIT
Typical thermal resistance	per diode	$R_{ hetaJC}$	3.0		°C/W
	per device		1.8		

ORDERING INFORMATION (Example)							
PACKAGE	PREFERRED P/N	UNIT WEIGHT (g)	PACKAGE CODE	BASE QUANTITY	DELIVERY MODE		
TO-220AB	VT2060C-M3/4W	1.88	4W	50/tube	Tube		
TO-262AA	VIT2060C-M3/4W	1.45	4W	50/tube	Tube		

RATINGS AND CHARACTERISTICS CURVES (T_A = 25 °C unless otherwise noted)

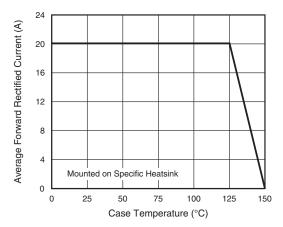
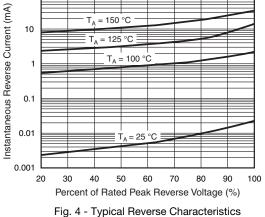


Fig. 1 - Maximum Forward Current Derating Curve



100

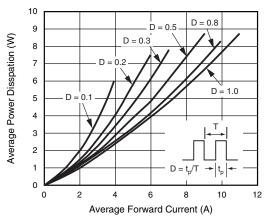


Fig. 2 - Forward Power Dissipation Characteristics

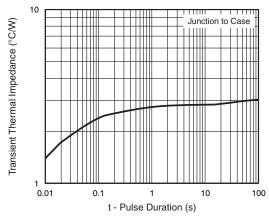


Fig. 5 - Typical Transient Thermal Impedance

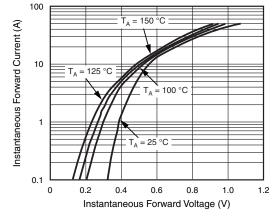


Fig. 3 - Typical Instantaneous Forward Characteristics

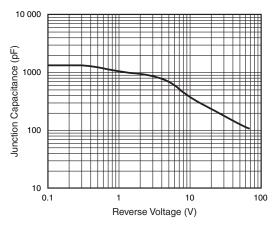
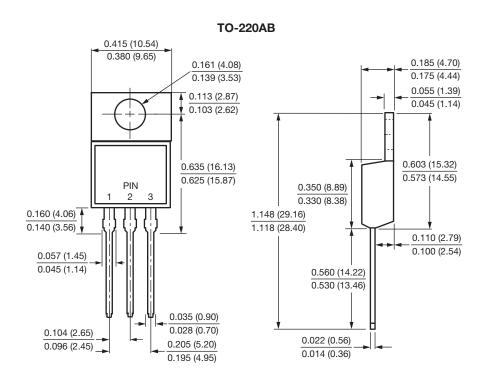
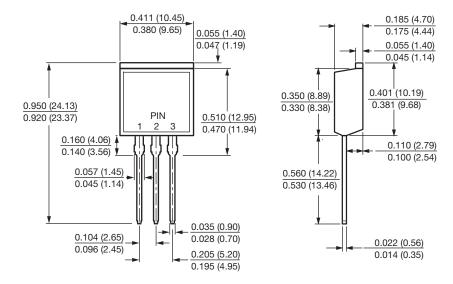


Fig. 6 - Typical Junction Capacitance

PACKAGE OUTLINE DIMENSIONS in inches (millimeters)



TO-262AA





Legal Disclaimer Notice

Vishay

Disclaimer

ALL PRODUCT, PRODUCT SPECIFICATIONS AND DATA ARE SUBJECT TO CHANGE WITHOUT NOTICE TO IMPROVE RELIABILITY, FUNCTION OR DESIGN OR OTHERWISE.

Vishay Intertechnology, Inc., its affiliates, agents, and employees, and all persons acting on its or their behalf (collectively, "Vishay"), disclaim any and all liability for any errors, inaccuracies or incompleteness contained in any datasheet or in any other disclosure relating to any product.

Vishay makes no warranty, representation or guarantee regarding the suitability of the products for any particular purpose or the continuing production of any product. To the maximum extent permitted by applicable law, Vishay disclaims (i) any and all liability arising out of the application or use of any product, (ii) any and all liability, including without limitation special, consequential or incidental damages, and (iii) any and all implied warranties, including warranties of fitness for particular purpose, non-infringement and merchantability.

Statements regarding the suitability of products for certain types of applications are based on Vishay's knowledge of typical requirements that are often placed on Vishay products in generic applications. Such statements are not binding statements about the suitability of products for a particular application. It is the customer's responsibility to validate that a particular product with the properties described in the product specification is suitable for use in a particular application. Parameters provided in datasheets and / or specifications may vary in different applications and performance may vary over time. All operating parameters, including typical parameters, must be validated for each customer application by the customer's technical experts. Product specifications do not expand or otherwise modify Vishay's terms and conditions of purchase, including but not limited to the warranty expressed therein.

Hyperlinks included in this datasheet may direct users to third-party websites. These links are provided as a convenience and for informational purposes only. Inclusion of these hyperlinks does not constitute an endorsement or an approval by Vishay of any of the products, services or opinions of the corporation, organization or individual associated with the third-party website. Vishay disclaims any and all liability and bears no responsibility for the accuracy, legality or content of the third-party website or for that of subsequent links.

Vishay products are not designed for use in life-saving or life-sustaining applications or any application in which the failure of the Vishay product could result in personal injury or death unless specifically qualified in writing by Vishay. Customers using or selling Vishay products not expressly indicated for use in such applications do so at their own risk. Please contact authorized Vishay personnel to obtain written terms and conditions regarding products designed for such applications.

No license, express or implied, by estoppel or otherwise, to any intellectual property rights is granted by this document or by any conduct of Vishay. Product names and markings noted herein may be trademarks of their respective owners.