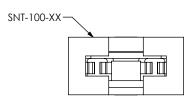
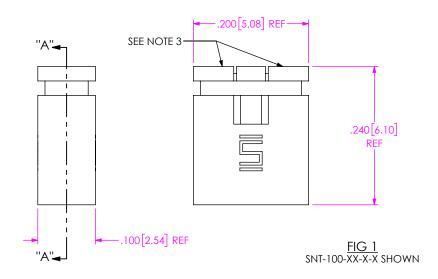
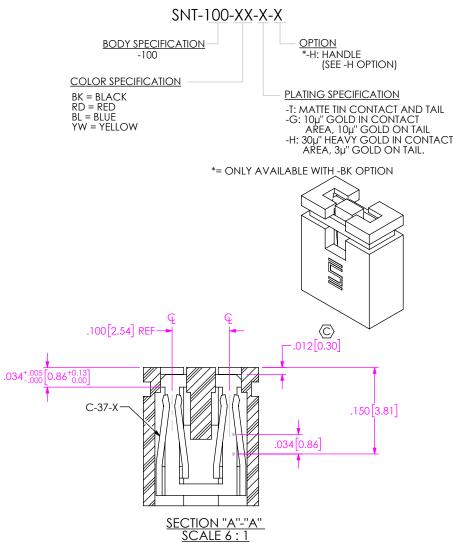
REVISION S

DO NOT SCALE FROM THIS PRINT

DESIGNED & DIMENSIONED IN INCHES [MILLIMETERS]







NOTES:

- 1. © REPRESENTS A CRITICAL DIMENSION. 2. MINIMUM PUSHOUT FORCE 1.0 LB (4.44N) 3. MAXIMUM BREAKOFF VESTIGE: .018[0.46].

UNLESS OTHERWISE SPECIFIED. DIMENSIONS ARE IN INCHES. TOLERANCES ARE:

DECIMALS **ANGLES** .XX: ±.01 [0.3] .XXX: ±.005 [0.13] .XXXX: ±.0020 [0.051]

INSULATOR: PBT, UL 94V-0 COLOR: SEE COLOR SPECIFICATION

CONTACT: COPPER ALLOY

PROPRIETARY NOTE THIS DOCUMENT CONTAINS CONFIDENTIAL AND PROPRIETARY INFORMATION AND ALL DESIGN MANUFACTURING REPRODUCTION USE PATENT RIGHTS AND SALES RIGHTS ARE EXPRESSLY RESERVED BY SAMTEC, INC. THIS DOCUMENT SHALL NOT BE DISCLOSED, IN WHOLE OR PART, TO ANY UNAUTHORIZED PERSON OR ENTITY NOR REPRODUCED, TRANSFERRED OR INCORPORATED IN ANY OTHER PROJECT IN ANY MANNER WITHOUT THE EXPRESS WRITTEN CONSENT OF SAMTEC, INC.

520 PARK EAST BLVD, NEW ALBANY, IN 47150 PHONE: 812-944-6733 FAX: 812-948-5047 e-Mail info@SAMTEC.com code 55322

SHEET SCALE: 8:1 DESCRIPTION

.100 [2.54] C.L. SHUNT ASSEMBLY

DWG. NO.

SNT-100-XX-X-X

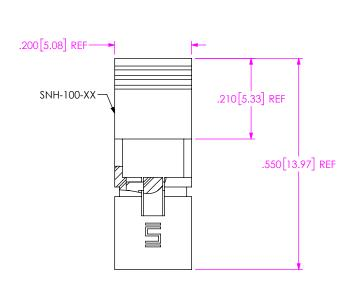
BY: KOLB

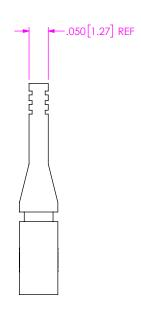
1/31/90

SHEET 1 OF 2

c:\enterprisevault\DWG\MISC\MKTG\SNT-100-XX-X-X-MKT.SLDDRW

DO NOT SCALE DRAWING





*-H OPTION (SAME AS FIG 1 EXCEPT AS SHOWN) SNT-100-XX-X-H SHOWN *= ONLY AVAILABLE WITH -BK OPTION

PROPRIETARY NOTE

THIS DOCUMENT CONTAINS CONFIDENTIAL AND PROPRETEARY INFORMATION AND ALL DESIGN, MANUFACTURING, REPRODUCTION, U.S., PATENT RIGHTS AND SALES RIGHTS ARE EXPRESSLY RESERVED BY SAMTEC, INC. THIS DOCUMENT SHALL NOT BE DISCLOSED, IN WHOLE OR PART, TO ANY UNAUTHORIZED PERSON OR ENTITY NOT REPRODUCED, TRANSFERRED OR INCOPPORATE ON THE EXPRESS WRITTEN CONSENSOR OF SAMTEC, INC.

520 PARK EAST BLVD, NEW ALBANY, IN 47150 PHONE: 812-944-6733 FAX: 812-948-5047

e-Mail info@SAMTEC.com code 55322

SHEET SCALE: 6:1

DESCRIPTION:

.100 [2.54] C.L. SHUNT ASSEMBLY

DWG. NO.

SNT-100-XX-X-X

BY: KOLB

1/31/90

SHEET 2 OF 2