

.1575 4.001 REF Œ  $0.0787^{+0.0090}_{-0.050}$   $2.000^{+0.229}_{-0.127}$ 2° MAX SWAY (EITHER DIRECTION)

SMM-1XX-XX-XX-D-XX-XX-XX

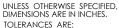
SECTION "A"-"A'

## NOTES:

- © REPRESENTS A CRITICAL DIMENSION.
- 2. RETENTION FORCE IN BODY TO BE: 1 lbs. MIN
- 3. NOTE DELETED.
- NOTE DELETED.
- "-LC" OPTION FOR A 02 POSITION WILL HAVE ONLY ONE LOCKING CLIP (LC-05-TM).

(ACCUM TOL. ±.005)

- "END WALLS" AFTER CUTTING SHOULD BE .025±.005.
- 7. FOR -01 LEAD STYLE, LAYER PACKAGE POSITIONS -01 THRU -04.
- 8. FOR -02 LEAD STYLE WITHOUT PICK & PLACE PAD, LAYER PACKAGE POSITION -02 ONLY.
- 9. -02 THRU -05 POSITION WITH -K OR -P TO BE PACKAGED IN -TR ONLY. -06 THUR -40 POSITION AVAILABLE IN TUBE OR -TR PACKAGING.
- 10. MAXIMUM CUT FLASH: .010[.25]
- 11. NO FLASH ALLOWED IN SOCKET OR EXTENDING BELOW LEADS.
  12. DUE TO THE HIGH AMOUNT OF INSERTION FORCE NEEDED. THE -LC OPTION IS NOT COMPATIBLE WITH AUTO PLACEMENT. SAMTEC RECOMMENDS MANUAL PLACMENT FOR ALL ASSEMBLIES WITH THE -LC OPTION.
- 13. NOTE DELETED.
- 14. NOTE DELETED.
- 15. TUBES ARE STANDARD PACKAGING
- 16. ORDERS WILL BE PACKAGED ACCORDING TO THE SAMTEC PACKAGING EFFICIENCY STANDARDS (SPES) FOUND ON WWW.SAMTEC.COM
- 17. ATTACH LABÈL -4X2 TO EACH REEL.



**DECIMALS ANGLES** 

.XX: ±.01 [0.3] .XXX: ±.005 [0.13] .XXXX: ±.0020 [0.051]

FIG 1

-01: THROUGH HOLE

#### THIS DOCUMENT CONTAINS CONFIDENTIAL AND PROPRIETARY INFORMATION AND ALL DESIGN, MANUFACTURING REPRODUCTION LISE PATENT RIGHTS AND SALES RIGHTS ARE EXPRESSLY RESERVED BY SAMTEC, INC. THIS DOCUMENT SHALL NOT BE DISCLOSED. IN WHOLE OR PART, TO ANY UNAUTHORIZED PERSON OR ENTITY NOR REPRODUCED, TRANSFERRED OR INCORPORATED IN ANY OTHER PROJECT IN ANY MANNER WITHOUT THE EXPRESS

PROPRIETARY NOTE

DO NOT SCALE DRAWING

INSULATOR: LCP UL 94V-O, COLOR: BLACK CONTACT: BeCu

WRITTEN CONSENT OF SAMTEC, INC. SHEET SCALE: 4:1

DESCRIPTION

e-Mail info@SAMTEC.com 2 MM SOCKET STRIP

PHONE: 812-944-6733

DWG. NO

SMM-1XX-XX-XX-D-XX-XX-XX

520 PARK EAST BLVD, NEW ALBANY, IN 47150

04/20/2016 | SHEET 1 OF 3

FAX: 812-948-5047

F:\DWG\SW\Exisprod\Assembly\2mm\\$MM-1XX-XX-XX-D-XX-XX-X-XX-A\$M.\$LDDRW BY: JOE Z

.130 3.30

**PACKAGING** 

PICK & PLACE OPTION

-P: PICK & PLACE PAD

-K: POLYIMIDE FILM

POLARIZING OPTION

INDICATE POSITION

(SEE NOTE 5 & 12) (SEE FIG 5, SHT 2)

(USE PK-07-N)

-LC: LOCKING CLIP( USE 2 LC-05-TM)

OPTION 1

**ROW OPTION** -D: DOUBLE ROW (USE SMM-XX-D-S)

-TR: TAPE & REEL

**BLANK: TUBES (SEE NOTE 15)** 

MAX. POSITIONS AVAILABLE: 27 VERTICAL/ 28 HORIZONTAL

(SEE SHEET 3) (SEE NOTES 16 & 17) -FR: FULL REÉL QTY. TAPE & REEL

MAX. POSITIONS AVAILABLE: 27

VERTICAL/ 28 HORIZONTAL

(SEE NOTES 16 & 17)

(USE PPP-03, SEE FIG 3, SHT 2)

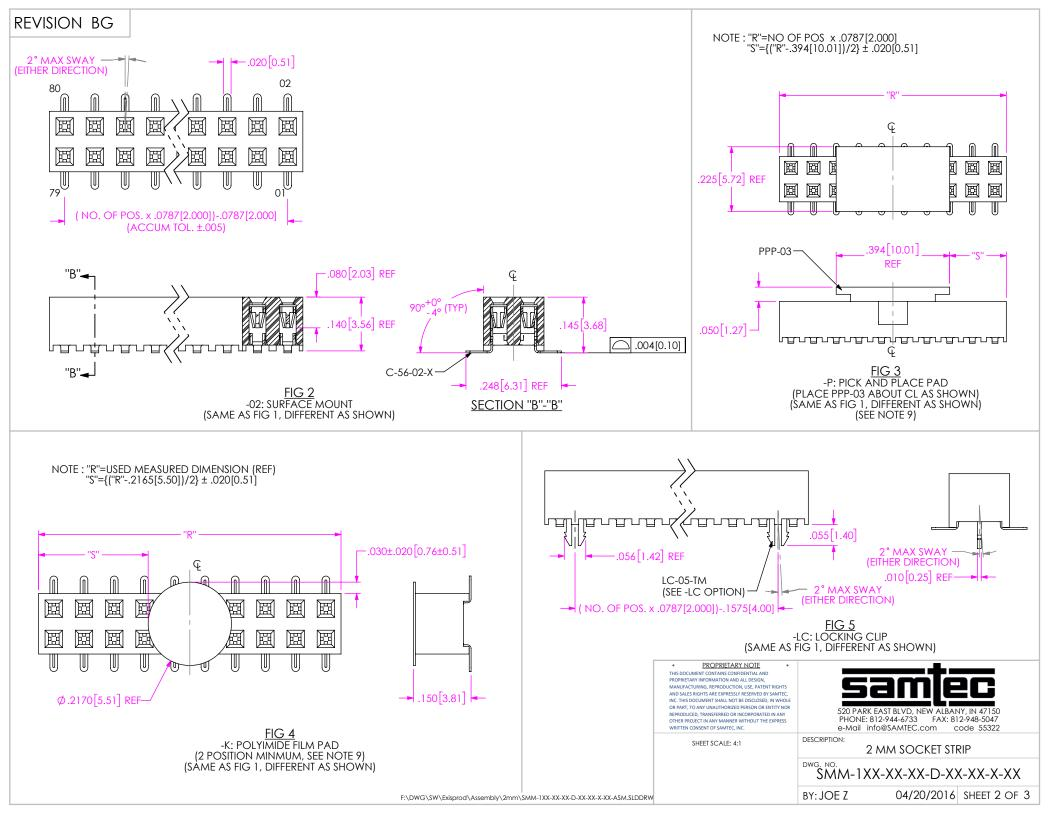
(2 POS MIN, SEE FIG 4, SHT 2)

(AVAILABLE ON LEAD STYLE -02 ONLY)

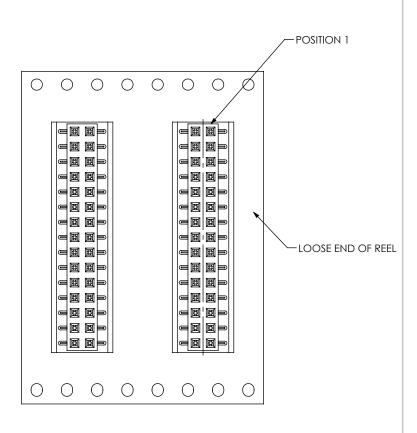
(USE K-DOT-.217-.313-.005)

(AVAILABLE ONLY WITH LEAD STYLE -02)

**IN-PROCESS** -01 SHOWN



# REVISION BG



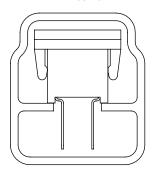
USER DIRECTION OF UN-REELING POCKET NOT DETAILED



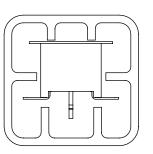
PACKAGING VIEW
-TR: TAPE AND REEL

### PACKAGE PARTS IN TUBES AS SHOWN

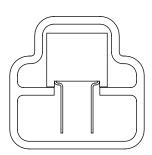
PT-1-24-03-16



PT-1-24-07-63



PT-1-24-02-16



LEAD STYLE	OPTIONS	POS PER ROW	TUBE	PLUG
-01	NONE, -LC (SEE NOTE 7)	05 THRU 40	PT-1-24-02-16	TP-24
-02	NONE (SEE NOTE 8)	03 THRU 40	PT-1-24-02-16	TP-24
-02	-K, -K-LC	06 THRU 40	PT-1-24-07-63	TP-24
-01, -02	-P, -P-LC	06 THRU 40	PT-1-24-03-16	TP-03
-02	-LC	03 THRU 40	PT-1-24-07-63	TP-24

### PROPRIETARY NOTE

THIS DOCUMENT CONTAINS CONFIDENTIAL AND PROPERTY INFORMATION AND ALL DESIGN, MANUFACTURING, BERODUCTION, USE, PATENT RIGHTS AND SALES RIGHTS ARE SPRESSLY RESERVED BY SAMTEC, INC. THIS DOCUMENT SHALL NOT BE DISCLOSED, IN WHOLE OR PART, TO ANY UNAUTHORIZED PERSON OR ENTITY NOR PERPODUCED, TRANSFERRED OR HOROPRORATE IN THAN OTHER PROLECT IN ANY MANUFER WITHOUT THE EXPRESS WRITTEN CONSTRUCT OF SAMTEC.

Sam lec

520 PARK EAST BLVD, NEW ALBANY, IN 47150 PHONE: 812-944-6733 FAX: 812-948-5047 e-Mail info@SAMTEC.com code 55322

SHEET SCALE: 4:1

DESCRIPTION: 2 MM SOCKET STRIP

DWG. NO.

SMM-1XX-XX-XX-D-XX-XX-XX

BY: JOE Z

04/20/2016 SHEET 3 OF 3