



www.vishay.com

Vishay Huntington

Wirewound Resistors, Commercial Power, Axial Lead, Low Value




Please reference the Vishay Dale closest equivalent: LVR (www.vishay.com/doc?30206).

Notes

- There may be slight differences between the MTL product and the LVR product.
- See the cross-reference file for a complete list of differences and part number crosses: www.vishay.net/files/Cross-Reference%20Data%20-%20PTN-DR-019-2015%20Rev%200.pdf.

FEATURES





- Low inductance less than 10 nH
- Cooler operation for high power to size ratio
- Material categorization: for definitions of compliance please see <u>www.vishay.com/doc?99912</u>



FREE GREEN (5-2008)

STANDARD ELECTRICAL SPECIFICATIONS					
GLOBAL MODEL	HISTORICAL MODEL	POWER RATING P _{25 °C} W	RESISTANCE RANGE Ω	TOLERANCE ± %	
MTL1A	MTL-1A	1	0.003 to 0.1	1, 5	
MTL2B	MTL-2B	2	0.003 to 0.1	1, 5	
MTL03	MTL-3	3	0.003 to 0.1	1, 5	
MTL05	MTL-5	5	0.003 to 0.1	1, 5	
MTL06	MTL-6	6	0.003 to 0.1	1, 5	
MTL10	MTL-10	10	0.003 to 0.1	1, 5	

TECHNICAL SPECIFICATIONS					
PARAMETER	UNIT	MTL RESISTOR CHARACTERISTICS			
Temperature Coefficient	ppm/°C	See TCR vs. Resistance Value chart			
Terminal Strength	lb	5 min (MTL1A) and 10 min (MTL2B and larger)			
Dielectric Withstanding Voltage	V _{AC}	500 for MTL1A; 1000 for MTL2B and larger			
Maximum Working Voltage	V	(P x R) ^{1/2}			
Operating Temperature Range	°C	-55 to +275			
Insulation Resistance	Ω	1000 MΩ min.			

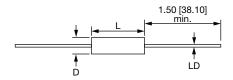
GL	GLOBAL PART NUMBER INFORMATION						
_	M T L 1 GLOBAL MODEL (5 digits)	VALUE (5 digits)	L	Visit www.vishay. 0 0 TOLERANCE (1 digit)	0 F E	- m é	SPECIAL (up to 3 digits)
	MTL1A MTL2B MTL03 MTL05 MTL06 MTL10	$\mathbf{R} = \mathbf{Decimal}$ $\mathbf{L} = \mathbf{m}\Omega$ (below 0.01 Ω) $\mathbf{5L000} = 0.005 \Omega$ $\mathbf{R1000} = 0.1 \Omega$	Ω	F = ± 1 % J = ± 5 %		Bulk pack	(Dash Number) From 1 to 999 as applicable
HIS	torical Part Number exam MTL-1A	ple: MTL-1A-0.00	5-1 %	% 0.005 Ω		1	%
	HISTORICAL MOD	EL _		RESISTANCE \			RANCE



www.vishay.com

Vishay Huntington

DIMENSIONS in inches [millimeters]



	DIMENSIONS in inches [millimeters]						
GLOBAL MODEL	L ± 0.020 [0.508]	D ± 0.020 [0.508]	LD ± 0.002 [0.051]				
MTL1A	0.430 [10.92]	0.120 [3.05]	0.025 [0.635]				
MTL2B	0.580 [14.73]	0.200 [5.08]	0.032 [0.813]				
MTL03	0.600 [15.24]	0.250 [6.35]	0.032 [0.813]				
MTL05	0.890 [22.61]	0.335 [8.51]	0.040 [1.02]				
MTL06	1.055 [26.80]	0.395 [10.03]	0.040 [1.02]				
MTL10	1.755 [44.58]	0.355 [9.02]	0.040 [1.02]				

MATERIAL SPECIFICATIONS

Element: Nickel-chrome alloy **Encapsulation:** Molded epoxy

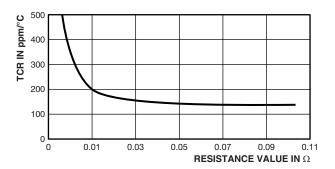
Terminal: Matte Tin

Part Marking: HEI, model, value, tolerance, date code

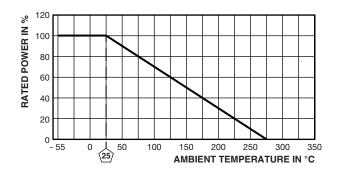
Note

Due to resistor size limitations some resistors will have minimal information marked on parts.

TCR VS. RESISTANCE VALUE



DERATING



PERFORMANCE					
TEST	CONDITIONS OF TEST	TEST LIMITS			
Temperature Cycling	-40 °C for 30 min/+125 °C for 30 min/1000 h	± 1 % ΔR			
Short Time Overload	5 x rated power for 5 s	± 1 % ΔR			
Moisture Resistance	+40 °C 90 % to 95 % RH, 0.1 W _{DC} , 1000 h	± 1 % ∆R			
Load Life	1000 h at rated power, +70 °C, 1.5 h "ON", 0.5 h "OFF"	± 1 % ΔR			



Legal Disclaimer Notice

Vishay

Disclaimer

ALL PRODUCT, PRODUCT SPECIFICATIONS AND DATA ARE SUBJECT TO CHANGE WITHOUT NOTICE TO IMPROVE RELIABILITY, FUNCTION OR DESIGN OR OTHERWISE.

Vishay Intertechnology, Inc., its affiliates, agents, and employees, and all persons acting on its or their behalf (collectively, "Vishay"), disclaim any and all liability for any errors, inaccuracies or incompleteness contained in any datasheet or in any other disclosure relating to any product.

Vishay makes no warranty, representation or guarantee regarding the suitability of the products for any particular purpose or the continuing production of any product. To the maximum extent permitted by applicable law, Vishay disclaims (i) any and all liability arising out of the application or use of any product, (ii) any and all liability, including without limitation special, consequential or incidental damages, and (iii) any and all implied warranties, including warranties of fitness for particular purpose, non-infringement and merchantability.

Statements regarding the suitability of products for certain types of applications are based on Vishay's knowledge of typical requirements that are often placed on Vishay products in generic applications. Such statements are not binding statements about the suitability of products for a particular application. It is the customer's responsibility to validate that a particular product with the properties described in the product specification is suitable for use in a particular application. Parameters provided in datasheets and / or specifications may vary in different applications and performance may vary over time. All operating parameters, including typical parameters, must be validated for each customer application by the customer's technical experts. Product specifications do not expand or otherwise modify Vishay's terms and conditions of purchase, including but not limited to the warranty expressed therein.

Hyperlinks included in this datasheet may direct users to third-party websites. These links are provided as a convenience and for informational purposes only. Inclusion of these hyperlinks does not constitute an endorsement or an approval by Vishay of any of the products, services or opinions of the corporation, organization or individual associated with the third-party website. Vishay disclaims any and all liability and bears no responsibility for the accuracy, legality or content of the third-party website or for that of subsequent links.

Vishay products are not designed for use in life-saving or life-sustaining applications or any application in which the failure of the Vishay product could result in personal injury or death unless specifically qualified in writing by Vishay. Customers using or selling Vishay products not expressly indicated for use in such applications do so at their own risk. Please contact authorized Vishay personnel to obtain written terms and conditions regarding products designed for such applications.

No license, express or implied, by estoppel or otherwise, to any intellectual property rights is granted by this document or by any conduct of Vishay. Product names and markings noted herein may be trademarks of their respective owners.

© 2024 VISHAY INTERTECHNOLOGY, INC. ALL RIGHTS RESERVED