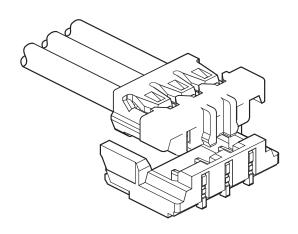


ADH CONNECTOR

1.3 mm pitch/Wire-to-Board connectors/Crimp style and Mating style



This is a 1.3 mm pitch, crimp style connector for wire-to-board connections. It features a compact, low profile design with a depth of 4.3 mm and a mounting height of 1.9 mm.

- · Compact, low-profile and space-saving
- Top-entry header with side feed cable connector

The mating direction runs vertical into the top-entry header while the cable connector runs parallel to the board surface.

 Also suitable for high current applications with max. 3 A current-carrying capacity.

Specifications

• Current rating: 3 A AC/DC

(Apply 1 A AC/DC for the 3rd circuit of

5-circuit.) (AWG #26)

• Voltage rating: 30 V AC/DC

• Temperature range: -25°C to +85°C

(including temperature rise in applying electrical current)

· Contact resistance:

Initial value/ 20 m Ω max.

After environmental tests/ 30 m Ω max.

- Insulation resistance: 100 M Ω min.
- Withstanding voltage:

There shall be no breakdown or flashover while applying 500 VAC for one minute.

· Applicable wire range:

Conductor size/ AWG #28, AWG #26 Insulation O.D./ ϕ 0.62 mm to ϕ 0.63 mm, ϕ 0.98 mm

- * Please refer to the "Handling Precautions for Terminals and Connectors" on our website (listed in the "Technical Documents" column on the Product Information page) before use.
- * RoHS2 compliance
- * Dimensional unit: mm
- * Contact JST for details.

■ Standards

For information on overseas standard registrations, please refer to the "List of Registered Overseas Standards" on our website (listed in the "Technical Documents" column on the Product Information page).

* Specifications registered to overseas standards may differ from the general specifications listed above.

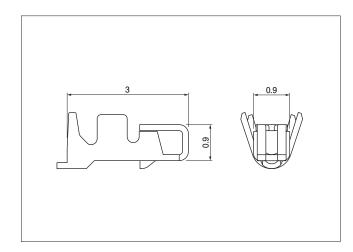
- **JS**7

PC board layout and Assembly layout

<2 circuits> <3, 5 circuits> Connector Connector outline (azuzue (wanane No.1 circuit No.1 circuit 4.3 ----2.2^{±0.05} 2.2^{±0.05} 0.9^{±0.05} 0.9^{±0.05} 4.05^{±0.05} 4.05^{±0.05}

- Note: 1. The PC board layout figure shown is viewed from the connector mounting surface.
 - 2. Dimension A: See "Header" section on page 3.
 - 3. Tolerance for the PCB pattern pitch shall be \pm 0.05 and shall not accumulate. The above dimensions are for reference only. Please contact JST for further details.

Contact



Model No.	Applicable wire range		Q'ty/
	Conductor size AWG (mm²)	Insulation O.D. (mm)	reel
SADH-003G-P0.2	#28 (0.08)	0.62 to 0.63	25,000
SADH-002G-P0.2	#26 (0.14)	0.98	25.000

Material and Surface finish, etc.

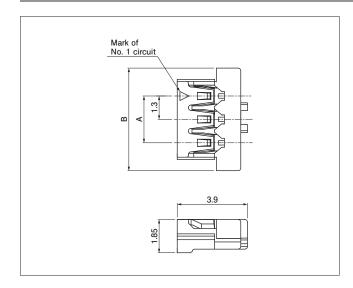
Copper alloy, gold-plated

Crimping machine

Contact	Crimping machine	Applicator	Crimp applicator with die	
SADH-003G-P0.2	AP-K2N	MKS-L-10-3	APLMK SADH003-02	
SADH-002G-P0.2	AP-NZIN		APLMK SADH002-02	

Note: Contact JST for fully automatic crimping applicator

Housing



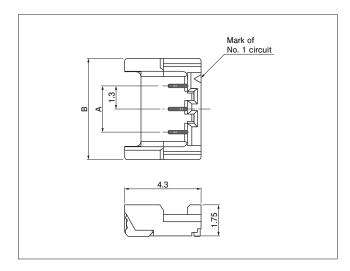
No. of circuits	Model No.	Dimensions (mm)		O'tu/box
		Α	В	Q'ty/bag
3	ADHR-03V-S	2.6	5.7	2,000
3	ADHR-03V-S(HF)	2.6	5.7	2,000
3	ADHR-03V-H	2.6	5.7	2,000
5	ADHR-05V-S(HF)	5.2	8.3	2,000

Material and Surface finish, etc.

PBT

Note: For flame retardant grade of resin material used, please refer to the "List of Registered Overseas Standards" on our website (listed in the "Technical Documents" column on the Product Information page).

Header



No. of	Model No.	Dimensions (mm)		Q'ty/ reel
circuits	circuits Wodel No.		В	
2 Note 3	BM02(3)B-ADHSS-GAN-ETB	2.6	5.7	5,000
3	BM03B-ADHSS-GAN-ETB(HF)	2.6	5.7	5,000
3	BM03B-ADHKS-GAN-ETB	2.6	5.7	5,000
5	BM05B-ADHKS-GAN-ETB(HF)	5.2	8.3	5,000

Material and Surface finish, etc.

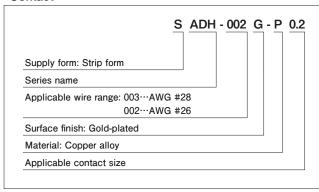
Base contact: Copper alloy, selective gold-plated Base housing: PA (Heat resistance)
Reinforcement: Copper alloy, tin-plated

Note: 1. Products without the suffix (HF) for halogen-free will have (LF) (SN) on the label instead.

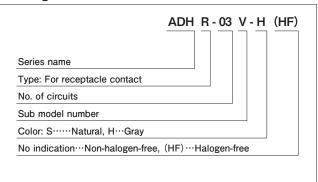
- 2. This product is supplied on embossed tape and reel packaging.
- 3. The 2-circuit version is with a 3-circuit base housing with contacts loaded in cavities 1 and 3.
- 4. For flame retardant grade of resin material used, please refer to the "List of Registered Overseas Standards" on our website (listed in the "Technical Documents" column on the Product Information page).

Model number allocation

Contact



Housing



Header

