

LXP-RS

~9.6° spot beam optimized for CREE XP-E. 14.7 mm high assembly with installation tape.

SPECIFICATION:

Dimensions	Ø 21.6 mm
Height	14.7 mm
Fastening	tape
ROHS compliant	yes 🕕



MATERIALS:

Component	Type	Material	Colour	Finish	Length
LR1-RS	Single lens	PMMA	clear		21.6
LXP-LH1-TAPE-BLK	Holder	PC	black		21.6
LEILA-TAPE	Tape	Acrylic foam	black		21.6

ORDERING INFORMATION:

Component Qty in box MOQ MPQ Box weight (kg)

2304

288

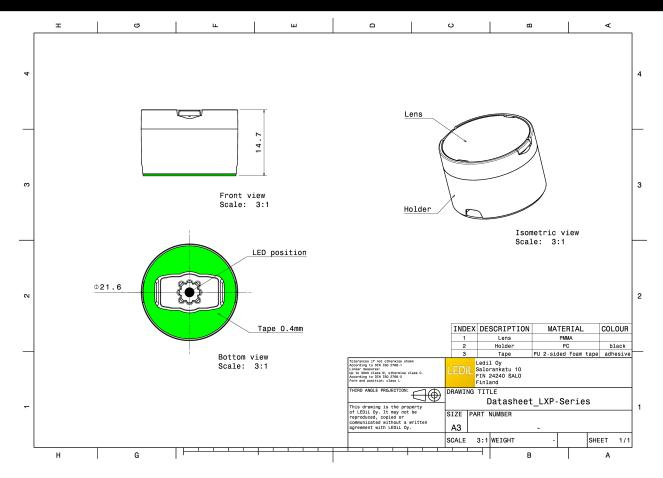
144

11.5

FA10661 LXP-RS

» Box size: 470 x 235 x 270 mm





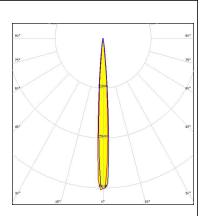
See also our general installation guide: www.ledil.com/installation_guide



OPTICAL RESULTS (MEASURED):

CREE \$

LED XP-E
FWHM / FWTM 7.5°
Efficiency 92 %
Peak intensity 39.7 cd/lm
LEDs/each optic 1
Light colour/type White
Required components:



Light distribution files

CREE \$

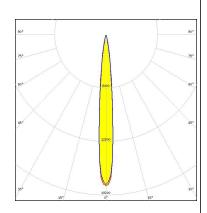
LED XP-E-HEW FWHM / FWTM 10.0°
Efficiency 92 %
LEDs/each optic 1
Light colour/type White
Required components:

Light distribution files

CREE -

LED XP-G
FWHM / FWTM 11.0°
Efficiency 94 %
Peak intensity 20.8 cd/lm
LEDs/each optic 1
Light colour/type White

Required components:



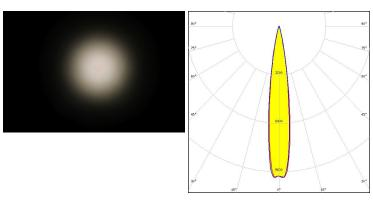
Light distribution files



OPTICAL RESULTS (MEASURED):

CREE -

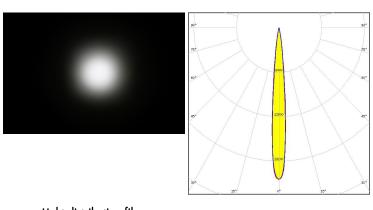
LED XP-L HD
FWHM / FWTM 16.0° / 28.0°
Efficiency 91 %
Peak intensity 10 cd/lm
LEDs/each optic 1
Light colour/type White
Required components:



Light distribution files

CREE \$

LED XP-L HI
FWHM / FWTM 10.0° / 19.0°
Efficiency 90 %
Peak intensity 22 cd/lm
LEDs/each optic 1
Light colour/type White
Required components:

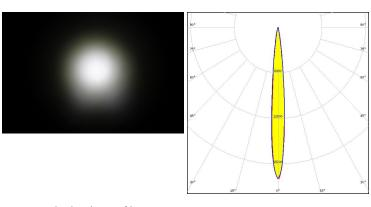


Light distribution files

OSRAM Opto Semiconductors

LED OSLON Square CSSRM2/CSSRM3

FWHM / FWTM 10.0° / 20.0°
Efficiency 93 %
Peak intensity 21 cd/lm
LEDs/each optic 1
Light colour/type White
Required components:



Light distribution files

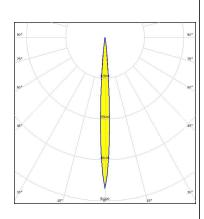


OPTICAL RESULTS (SIMULATED):



LED XP-E2
FWHM / FWTM 7.0° / 14.0°
Efficiency 92 %
Peak intensity 47.5 cd/lm
LEDs/each optic 1
Light colour/type White

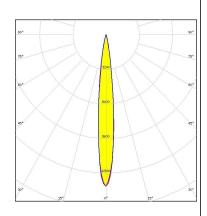
Required components:



CREE \$

LED XP-G3
FWHM / FWTM 12.0° / 24.0°
Efficiency 86 %
Peak intensity 14 cd/lm
LEDs/each optic 1
Light colour/type White

Required components:

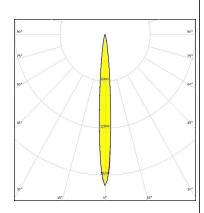


Light distribution files

CREE -

LED XT-E
FWHM / FWTM 9.0° / 20.0°
Efficiency 88 %
Peak intensity 20.7 cd/lm
LEDs/each optic 1
Light colour/type White

Light colour/type
Required components:



Light distribution files



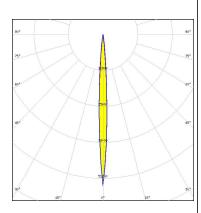
OPTICAL RESULTS (SIMULATED):



LED LUXEON CZ
FWHM / FWTM 6.0° / 14.0°
Efficiency 92 %
Peak intensity 53.9 cd/lm
LEDs/each optic 1

Light colour/type Red

Required components:



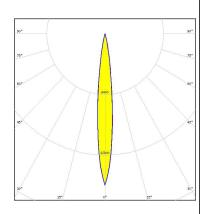
Light distribution files



LED LUXEON V2
FWHM / FWTM 11.0° / 24.0°
Efficiency 93 %
Peak intensity 16 cd/lm
LEDs/each optic 1

Light colour/type White

Required components:

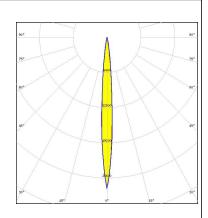


Light distribution files



LED NCSxx19B
FWHM / FWTM 8.0° / 18.0°
Efficiency 91 %
Peak intensity 27.6 cd/lm
LEDs/each optic 1
Light colour/type Blue

Required components:



Light distribution files



OPTICAL RESULTS (SIMULATED):



LED NVSxx19B/NVSxx19C

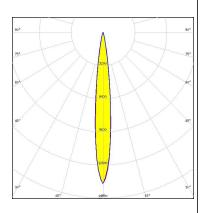
 FWHM / FWTM
 12.0° / 24.0°

 Efficiency
 87 %

 Peak intensity
 14.6 cd/lm

LEDs/each optic 1
Light colour/type White

Required components:



Light distribution files



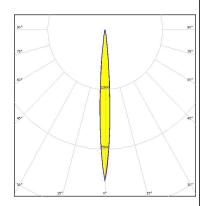
LED Z5

FWHM / FWTM 8.0° / 16.0° Efficiency 91 %

Peak intensity 32.5 cd/lm LEDs/each optic 1

Light colour/type White

Required components:



Light distribution files



GENERAL INFORMATION:

NOTE: The typical beam angle will be changed by different color, chip size and chip position tolerance. The typical total beam angle is the full angle measured where the luminous intensity is half of the peak value.

MATERIALS:

As part of our continuous research and improvement processes, and to ensure the best possible quality and availability of our products, LEDiL reserves the right to change material grades without notice.

PRODUCT DATA USER AGREEMENT AND DISCLAIMER:

The measured data in the provided downloadable LEDiL Product Datasheets and Mechanical 2D-Drawings is rounded and provided as reference for planning. LEDiL Oy's optical specifications have been verified by conducting performance testing of the products in accordance with the company's quality system. The reported data are averaged results of multiple measurements with typical variation. LEDiL Oy reserves the right to without prior notification make changes and improvements to its products.

LEDiL Oy assumes neither warranty, nor guarantee nor any other liability of any kind for the contents and correctness of the provided data. The provided data has been generated with highest diligence but the provided data may in reality not represent the complete possible variation range of all intrinsic parameters. Therefore, in certain cases a deviation from the provided data could occur.

LEDiL Oy reserves the right to undertake technical changes of its products without further notification which could lead to changes in the provided data. LEDiL Oy assumes no liability of any kind for the possible deviation from any provided data or any other damage resulting from the usage of the provided data.

The user agrees to this disclaimer and user agreement with the download or usage of the provided files.

LEDIL Oy

Joensuunkatu 13 FI-24240 SALO Finland

LEDiL Inc.

228 West Page Street Suite D Sycamore IL 60178 USA

Ledil Optics Technology (Shenzhen) Co., Ltd.

405, Block B Casic Motor Building Shenzhen 518057 P.R.CHINA

Local sales and technical support

www.ledil.com/ where_to_buy

Shipping locations

Poznan, Poland Hong Kong, China

Distribution Partners

www.ledil.com/ where_to_buy